
liniLED®



Datasheet

liniLED[®] Handrail 48.3

V0519



liniLED[®]

Handrail 48.3

Product information	4
Technical specifications	4
Product specifcations	4
Required tools and products	4
Dimensions	4
Clear, Frosted or Diffuse Covers	5
Standard and Customised angles	5
Wall and Post Mounting	5
Product specifications Top LED strip	6
Product specifications Side LED strip	7
Material	8
Power Supply	9
Parts of the liniLED [®] Handrail	10
Symbols	11



reddot award 2015 winner

Product information

The liniLED[®] Handrail is a revolutionairy LED based handrail system that provides continuous functional lighting for a safe indoor and outdoor environment. The liniLED[®] Handrail can be wall mounted or post mounted. By integrating the liniLED[®] Top LED strips (24 V DC) in the stainless steel liniLED[®] Handrail, the product is ideal for high- end indoor and outdoor projects in various sectors, such as: architecture, infrastructure, construction, health and entertainment industry. The liniLED[®] Handrail has the same light benefits as a LED fixture: energy efficient with an expected lifetime of more than 50.000 hours.

Technical specifications

Ø48.3 mm
AISI 316L
AISI 316
Aluminium 6060-T6
24 V DC
IP40 ('Normal' indoor situation)
IP65 (Outdoor situation or non corrosion resitant environment)
Several accessories (See page 10)

	IP40	IP65
liniLED [®] Top LED strip Mono	X	X
liniLED [®] Top LED strip TW & RGB	X	
liniLED [®] Side LED strip Mono	X	
liniLED [®] Side LED strip TW & RGB	X	

Product specifications

The maximum unit length of the handrail is 6 metres and can easily be connected mechanically or by welding. All handrails can be applied indoor and outdoor. However, the round 48.3 mm handrail is recommended for outdoor projects and can be used with the liniLED[®] Side LED strip.

Required tools and products

Depending on the project, standard tools and metal working tools should be present at the location. Make sure the following tools and products are present:

- Degreaser

- liniLED® Roller

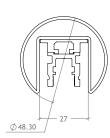
- liniLED[®] Pliers

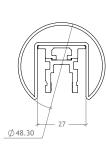
- Anaerobic adhesive suitable for stainless steel

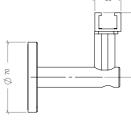
- Welding equipment (When performing welding on site)

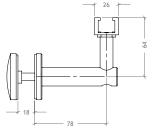
- Metal saw
- Grinding tool
- Metric Allen key 3, 4 and 5
- Torx 20 screwdriver
- Screwdriver nr. 2 and nr. 3
- Stripping tool

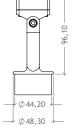
Dimensions











12100

12134

4 Datasheet | liniLED[®] Handrail 48.3

liniLED®

Clear, frosted or Diffuse covers

The liniLED[®] Handrail comes with a cover. Depending on the desired light effect, you can choose between a clear or frosted cover. When using the clear cover, the light dots of the liniLED[®] LED strip are visible. In case a more 'diffuse' light effect is desired, the frosted cover is the right choice. By using the frosted cover, the light dots of the LED strip are 'blurred'. The higher the luminous intensity of the strip, the more 'diffuse' the light effect will be. For a complete diffuse effect the frosted cover is used in combination with an altered LED mounting proifle. Regardless of which cover you choose: the liniLED[®] LED strips in the handrail are secured.



Clear covers 48.3 mm

Frosted covers 48.3 mm

Standard & customised angles

There are three standard angles for the liniLED® Handrails: 45°, 90° and 120°. Other angles can be customised upon request.











Wall & Post Mounting

The maximum unit length of the handrail is 6 metres and can easily be connected mechanically or by welding. All handrails can be applied indoor and outdoor. However, the round 48.3 mm handrail is recommended for outdoor projects.

As well as the wall bracket, the position of the adapter can easily be adjusted to ensure a continuous light line. The liniLED[®] Handrail can be delivered with several infill options, such as: glass, cables and railings. It is possible to prefabricate the posts. For example: If glass infill is desired, the posts can be customised with glass clamps. Ask us about the customised options.





Wall Mounting



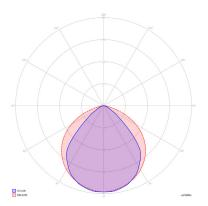


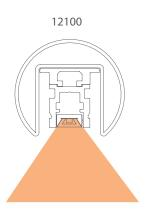
Glass infill option

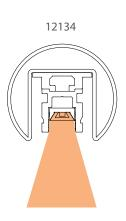
Glass Wall/ Panel Mounting

Product specifications Top LED strips

The high-quality, flexible liniLED[®] Top LED strips are fully integrated into the stainless steel handrail. With a unique co-extrusion technology, all the liniLED[®] Top LED strips realise an optimal light output (24 V DC). The LED strips are available several colours.







liniLED® Top Deco LED strips (IP40/65)

Colour	V DC	W/m	lm/m	Max. Length	Colour	V DC	W/m	lm/m	Max. Length
2400K	24	1.1	90	20 m	2400K	24	4.5	381	10 m
2700K	24	1.1	106	20 m	2700K	24	4.6	415	10 m
3000K	24	3.3	102	20 m	3000K	24	4.3	381	10 m
4000K	24	1.1	113	20 m	4000K	24	4.1	411	10 m
6500K	24	2.2	113	20 m	6500K	24	4.1	426	10 m
Red	24	4.4	55	20 m	Red	24	8.3	102	10 m
Green	24	2.5	106	20 m	Green	24	4.9	153	10 m
Blue	24	1.7	23	20 m	Blue	24	7.2	68	10 m
Amber	24	4.4	47	20 m	Amber	24	8.3	94	10 m

liniLED® Top High Power LED strips (IP40/65)

Colour	V DC	W/m	lm/m	Max. Length
2400K	24	8.9	623	10 m
2700K	24	8.9	703	10 m
3000K	24	8.3	617	10 m
4000K	24	8.6	711	10 m
6500K	24	8.6	693	10 m

liniLED® Top Photon 1200 LED strips (IP40/65)

liniLED[®] Top Power LED strips (IP40/65)

Colour	V DC	W/m	lm/m	Max. Length
2000K	24	10.6	811	9 m
2400K	24	10.6	958	9 m
2700K	24	8.9	997	9 m
3000K	24	8.9	1023	9 m
4000K	24	8.1	1008	9 m
6500K	24	8.1	1003	9 m

liniLED® Top Tunable White LED 1200 strips (IP40)

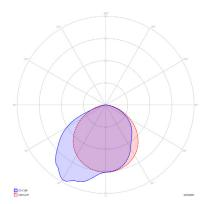
liniLED [®] Top RGB 160/240 LED strips (IP40)	
--	--

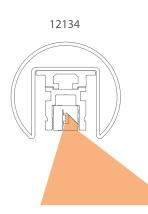
Colour	V DC	W/m	lm/m	Max. Length	Colour	V DC	W/m	lm/m	Max. Length
2700K/ 6500K	24	10.5	838	9 m	RGB 160	24	4.8	139	10 m
					RGB 240	24	7.2	209	5 m

liniLED[®]

Product specifications Side LED strips

The high-quality, flexible liniLED[®] Side LED strips are fully integrated into the stainless steel handrail. With a unique co-extrusion technology, all the liniLED[®] Side LED strips realise an optimal light output (24 V DC). The LED strips are available several colours. *liniLED[®] Side LED strips can only be used in 48.3 Handrails.*





liniLED[®] Side Deco LED strips (IP40)

							-		
Colour	V DC	W/m	lm/m	Max. Length	Colour	V DC	W/m	lm/m	Max. Length
2400K	24	1.1	81	20 m	2400K	24	4.5	316	10 m
2700K	24	1.1	84	20 m	2700K	24	4.6	320	10 m
3000K	24	3.3	91	20 m	3000K	24	4.3	290	10 m
4000K	24	1.1	92	20 m	4000K	24	4.1	324	10 m
6500K	24	2.2	93	20 m	6500K	24	4.1	298	10 m
Red	24	4.4	46	20 m	Red	24	8.3	84	10 m
Green	24	2.5	88	20 m	Green	24	4.9	126	10 m
Blue	24	1.7	19	20 m	Blue	24	7.2	56	10 m
Amber	24	4.4	39	20 m	Amber	24	8.3	77	10 m

liniLED® Side High Power LED strips (IP40)

Colour	V DC	W/m	lm/m	Max. Length
2400K	24	8.9	499	10 m
2700K	24	8.9	546	10 m
3000K	24	8.3	505	10 m
4000K	24	8.6	557	10 m
6500K	24	8.6	559	10 m

liniLED® Side Photon 1200 LED strips (IP40)

liniLED[®] Side Power LED strips (IP40)

Colour	V DC	W/m	lm/m	Max. Length
2000K	24	10.6	697	9 m
2400K	24	10.6	799	9 m
2700K	24	8.9	827	9 m
3000K	24	8.9	836	9 m
4000K	24	8.1	831	9 m
6500K	24	8.1	830	9 m

liniLED[®] Side Tunable White 1200 LED strips (IP40)

liniLED[®] Side RGB 160/240 LED strips (IP40)

Colour	V DC	W/m	lm/m	Max. Length	Colour	V DC	W/m	lm/m	Max. Length
2700K/ 6500K	24	10.5	838	9 m	RGB 160	24	4.8	97	10 m
					RGB 240	24	7.2	168	5 m

Material

AISI 316 L tube

Chemical composition									Mechanical Test			
		С	Si	Mn	Р	S	Cr	Ni	Мо	T.S.	Y.S.	Elongation
Item No.	Polish	%	%	%	%	%	%	%	%	MPa	MPa	%
		≤ 0.080	≤ 0.75	≤ 2.000	≤ 0.040	≤ 0.030	16.0 - 18.0	10.0 - 14.0	2.0 - 3.0			
2004976	#320 satin	0.023	0.33	1.11	0.003	0.004	16.10	10.15	2.08	616	330	57
2004981	#320 satin	0.028	0.20	1.05	0.010	0.002	16.05	10.10	2.12	618	326	55

AISI 316 Brackets

Chemical composition

	С	Si	Mn	Р	S	Cr	Ni	Мо
Item No.	%	%	%	%	%	%	%	%
	≤ 0.080	≤ 0.75	≤ 2.000	≤ 0.040	≤ 0.030	16.0 - 18.0	10.0 - 14.0	2.0 - 3.0
40-1287.1	0.002	0.500	1.020	0.041	0.008	16.219	10.275	2.099
40-1285.1	0.032	0.604	0.0833	0.042	0.008	17.473	10.413	2.315
40-1288.1	0.008	0.462	1.003	0.036	0.005	16.706	10.350	2.184
40-1260.0	0.022	0.607	0.994	0.037	0.007	16.959	10.584	2.327
40-1284.1	0.002	0.624	1.209	0.039	0.008	17.190	11.159	2.422
40-1283.1	0.023	0.682	0.947	0.038	0.007	17.237	10.272	2.265
40-1286.1	0.022	0.550	1.025	0.032	0.004	17.231	10.327	2.229

Aluminium Alloy 6036-T6

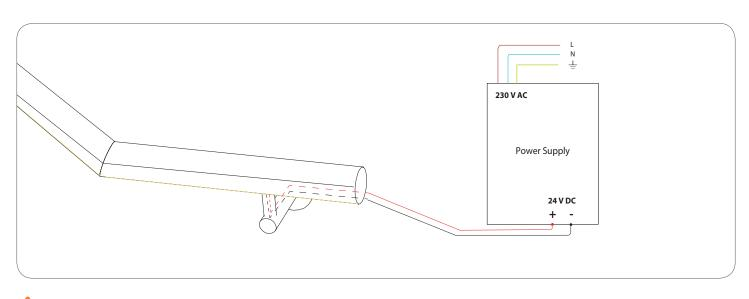
Chemical composition								Mechanical Test				
Si	Fe	Cu	Mn	Mg	Cr	Zn	Ti	T.S.	Y.S.	Elongation		
0.2-0.6%	≤ 0.35%	≤ 0.10%	≤ 0.10%	0.45- 0.90%	≤ 0.10%%	≤ 0.10%%	≤ 0.10%%	min. 215	min. 170	min 8%		



Danger! Danger electric shocks! Whenever this sign is shown, the user should be aware of dangerous situations, which can cause electric shocks. Follow the safety instructions to prevent physical injuries of life-threatening situations.

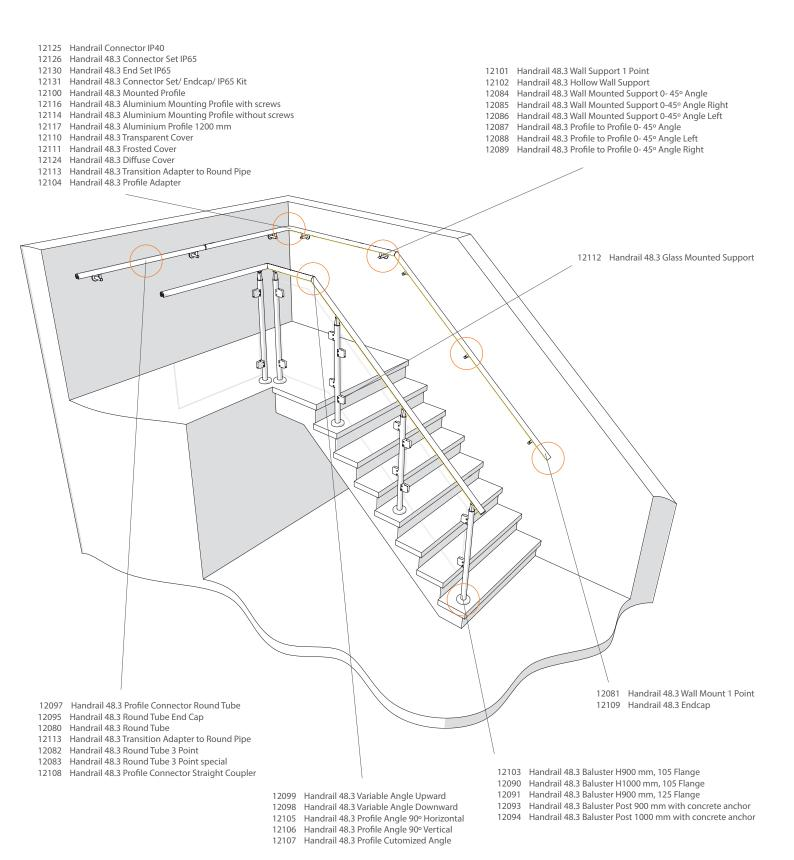
Warning! In soms cases the user can injure himself or damage the product. The warning sign points out such damage, when the user does nog follow the procedures.

Power Supply



Warning! The Power Supply and any Drivers are always connected externally. Always use a SELV Driver.

Parts of the liniLED® Handrail



liniLED[®]

Symbols



Manufacturer's declaration that the product meets the applicable EC directives.

Restriction of Hazardous Substances (RoHS): product complies with the RoHS directive and each homogeneous material does not exceed the limits for the materials mentioned under the RoHS directive (Pb, Hg, Cd, Cr6+, PBB and PBDE).



Protected against ingress of solid foreign objects ≥ 1.0 millimetres. Not-protected against ingress of water.

Dust-tight, no ingress of dust. Protected against water jets (Jet of 12.5 I/min at a distance of 2.5 metres from any direction).

Electrical appliance class III: this product is designed to be supplied from an extra-low voltage (≤ 60.0 V DC or ≤ 42.4 V AC).



Very high quality stainless steel type 316.

Protected against impact energy of 20 joules.



Very high quality low carbon stainless steel type 316.

Product is resistant against ultraviolet (UV) light or sunlight. Non-UV resistant products can degrade or discolour fast when exposed to UV light.

Product can be cleaned with normal cleaning agents as specified in the datasheet under 'chemical compliances'.

This product can be stored and used below 0 degrees Celsius. Verify the minimum storage and operation temperature in the datasheet or manual for the lowest temperature allowed.

This product needs to be disposed of separately from normal household waste so it can be recycled. Verify the IP rating for proper use.

Disclaimer

The published information is checked to be as accurate as possible, however Triolight B.V. or any reseller of liniLED® cannot be held liable for any damages resulting from misprints, errors, modifications or outdated information. No legal rights can be derived from this document. Triolight B.V. reserves the right to modify the information without informing the customers. Please check for the latest version on www.liniLED.com. This product should not be used in applications, devices or systems where incorrect operation of the product may result in personal injury (includes emergency lighting) without written permission from the board of Triolight B.V. If nevertheless used in such applications, devices or systems Triolight B.V. cannot be held liable for any resulting injury. liniLED® is a registered trademark of Triolight B.V.

liniLED[®]